Hong Kong Exchanges and Clearing Limited and The Stock Exchange of Hong Kong Limited take no responsibility for the contents of this announcement, make no representation as to its accuracy or completeness and expressly disclaim any liability whatsoever for any loss howsoever arising from or in reliance upon the whole or any part of the contents of this announcement.



中國太平洋保險(集團)股份有限公司 CHINA PACIFIC INSURANCE (GROUP) CO., LTD.

(A joint stock company incorporated in the People's Republic of China with limited liability)

(Stock Code: 02601)

Overseas Regulatory Announcement

This overseas regulatory announcement is made pursuant to Rule 13.10B of the Rules Governing the Listing of Securities on The Stock Exchange of Hong Kong Limited.

The announcement is attached hereof for information purpose only.

By Order of the Board
China Pacific Insurance (Group) Co., Ltd.
FU Fan
Chairman

Hong Kong, 27 March 2025

As at the date of this announcement, the Executive Directors of the Company are Mr. FU Fan and Mr. ZHAO Yonggang; the Non-executive Directors are Mr. HUANG Dinan, Mr. WANG Tayu, Mr. CHEN Ran, Mr. ZHOU Donghui, Mr. XIE Weiqing, Ms. LU Qiaoling, Mr. CAI Qiang, John and Mr. John Robert DACEY; and the Independent Non-executive Directors are Ms. LIU Xiaodan, Ms. LAM Tyng Yih, Elizabeth, Ms. LO Yuen Man, Elaine, Mr. CHIN Hung I David and Mr. JIANG Xuping.

2024 Annual Results Announcement China Pacific Insurance (Group) Co., Ltd.

March 27,2025



Disclaimer

- These materials are for information purposes only and do not constitute or form part of an offer or invitation to sell or issue or the solicitation of an offer or invitation to buy or subscribe for securities of China Pacific Insurance (Group) Co., Ltd. (the "Company") or any holding company or any of its subsidiaries in any jurisdiction. No part of these materials shall form the basis of or be relied upon in connection with any contract or commitment whatsoever.
- The information contained in these materials has not been independently verified. No representation or warranty expressed or implied is made as to, and no reliance should be placed on, the fairness, accuracy, completeness or correctness of such information or opinions contained herein. The information and opinions contained in these materials are provided as of the date of the presentation, are subject to change without notice and will not be updated or otherwise revised to reflect any developments, which may occur after the date of the presentation. The Company nor any of its respective affiliates or any of its directors, officers, employees, advisers or representatives shall have any liability whatsoever (in negligence or otherwise) for any loss howsoever arising from any information contained or presented in these materials or otherwise arising in connection with these materials.
- These materials contain statements that reflect the Company's current beliefs and expectations about the future as of the respective dates indicated herein. These forward-looking statements are based on a number of assumptions about the Company's operations and factors beyond the Company's control and are subject to significant risks and uncertainties, and, accordingly, actual results may differ materially from these forward-looking statements. You should not place undue reliance on any forward-looking information. The Company assumes no obligations to update or otherwise revise these forward-looking statements for new information, events or circumstances that occur subsequent to such dates.

Overview

In 2024, despite formidable challenges, China's economy maintained steady growth and its fundamentals remained intact. The insurance sector deepened transformation, creating a favourable environment for high-quality development. The State Council issued Opinions on Strengthening Supervision, Preventing Risks and Promoting High-Quality Development of the Insurance Industry, which underscores an increasingly important part of the sector in China's modernisation drive.

In the face of both challenges and opportunities, we are committed to value creation and stay focused on the core business of insurance, with steady growth of overall business results, sustained improvement of comprehensive strength and continued progress in high-quality development.



Steady improvement of overall business performance with sustained growth of comprehensive strength

(unit: RMB yuan)

Group operating income
404.089bn
+24.7%

Group OPATnote1,2

34.425bn

+2.5%

Group net profit^{note1}
44.960bn
+64.9%

Group EV

562.066bn

+6.2%

Group number of customers

183mn

+1.8%

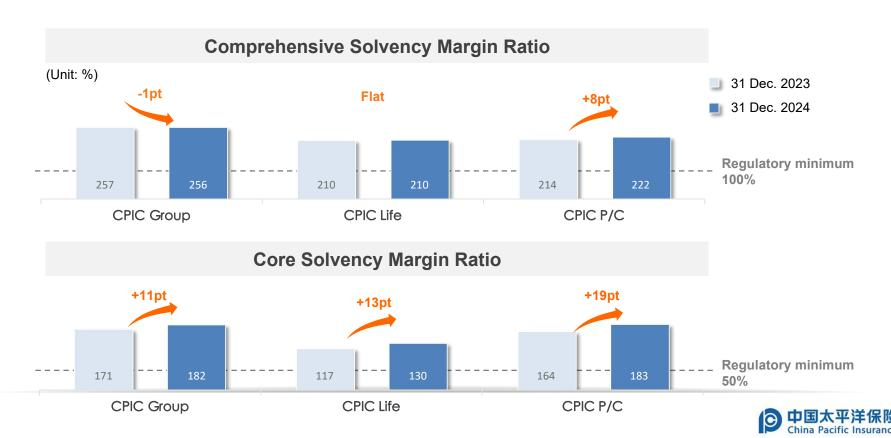
3,542.660bn +21.2%

Notes: 1) Attributable to shareholders of the parent.



²⁾ Figures for comparative periods were restated.

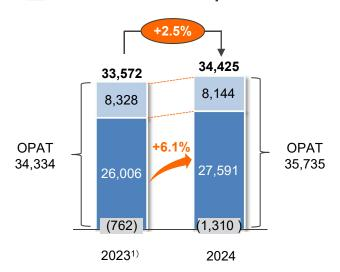
Maintained solid solvency positions under C-ROSS II



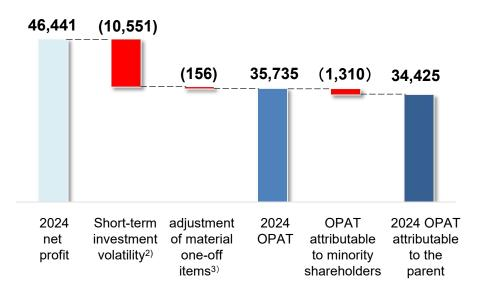
Group OPAT realised steady growth

(unit: RMB million)

- Others and consolidation offsets
- Life insurance
- OPAT attributable to minority shareholders



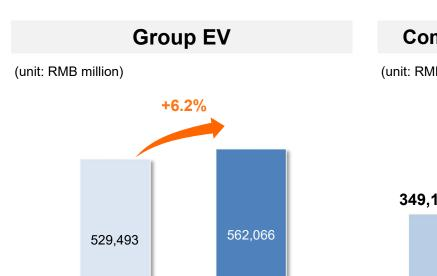
OPAT= Net profit - short-term investment volatility - adjustment of material one-off items



Notes: 1) Figures for comparative periods were restated.

- 2) Short-term investment volatility applies to business of CPIC P/C, CPIC Life, and CPIC Health, etc., while excluding business based on VFA; it refers to the difference between actual investment income and long-term investment assumptions, while considering the impact of income tax.
- 3) Adjustment of material one-off items include the difference between deductible amounts for pre-tax profit of the current period and the average deductible amounts for pre-tax profit of the preceding years.
- 4) Numbers may not add up due to rounding.

Steady growth of Group embedded value(1/2)

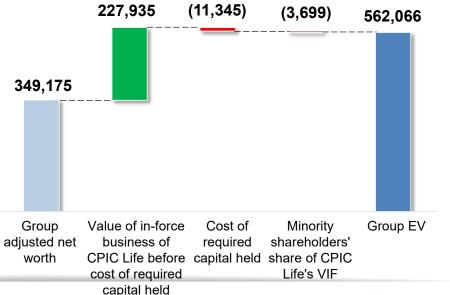


31 Dec. 2024

31 Dec. 2023

Composition of EV as at 31 December 2024

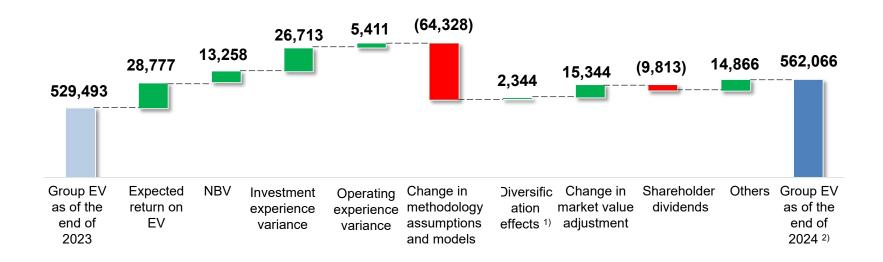
(unit: RMB million)



Steady growth of Group embedded value(2/2)

Movement of Embedded Value in 2024

(unit: RMB million)



Notes: 1) Diversification effects refer to the impact on cost of required capital of new business and business change.



²⁾ Numbers may not add up due to rounding.

Enhanced foundation of high-quality development with achievements in financial services

Inclusive

Insurance

➤ **Debut** of decarbonisation insurance for shipping industry, the first of its kind on market; enhanced data management of carbon emissions, stepped up business innovation & development in new energy, carbon finance and carbon sink.

Innovation

coverage

Green

Insurance

➤ **Upgraded** programmes of terminal illnesses, Huiminbao, long-term care and agricultural insurance to improve coverage and availability of insurance.

Pension

Finance

➤ Built integrated system of preventive care, diagnosis, treatment, rehabilitation and elderly nursing; deeply involved in pilot programmes of various pension schemes; gained momentum in corporate/occupational annuity fund management, retirement communities and home-based elderly care service.

➤ Launched multiple industry-first insurance products, explored coordination of insurance and equity investments to provide risk protection and funding to new-quality productive forces.

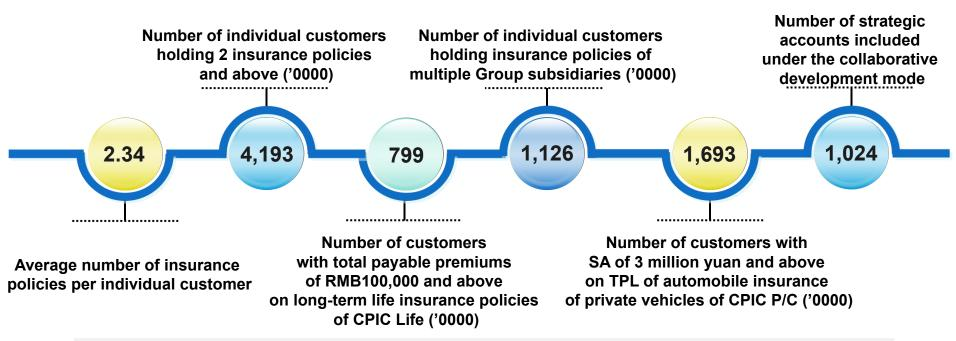
Enhancing service capabilities in an all-around way to boost high-quality devlopment

Digitalisation & AI

➤ Built new model of "insurance, service and technology", with Digital Employees boosting productivity and large models increasingly used in claims management of health insurance.



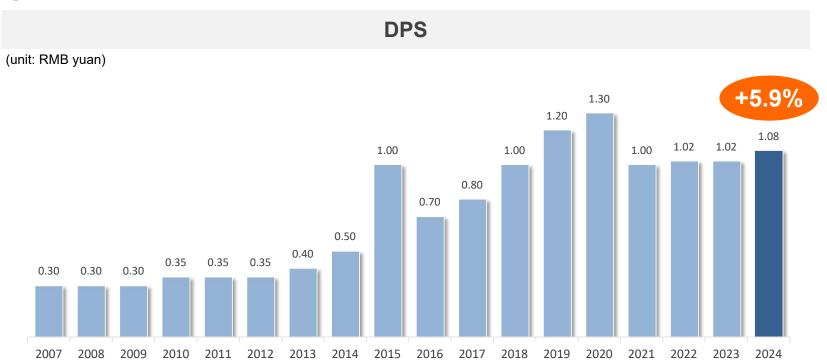
Amplified impact of CPIC Service, leveraged strengths of group synergy to improve customer value contribution



CPIC P/C and CPIC Life maintained leading positions at regulatory evaluation of industry consumer protection and Service Quality Index



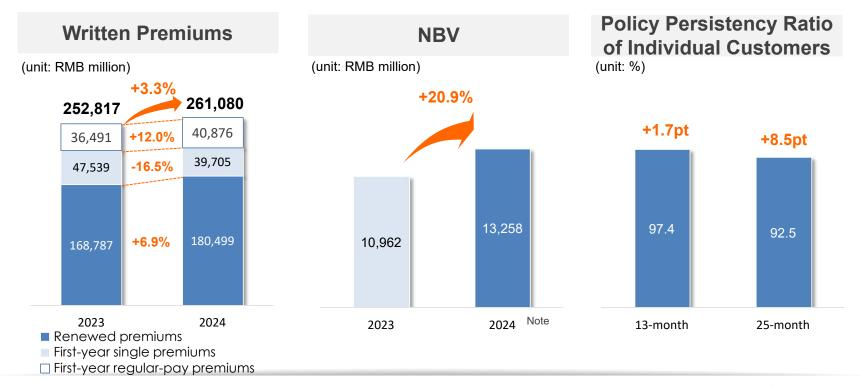
Continued to generate stable, sustainable and predictable returns for shareholders





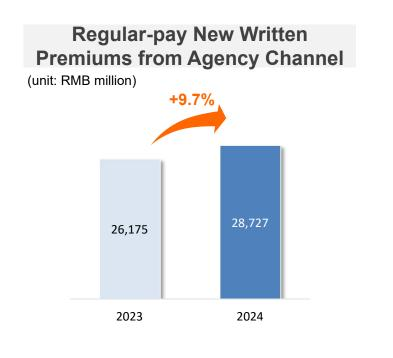
Performance Analysis

Life Insurance(1/3) Steady NBV growth and enhanced value growth foundation





Life Insurance(2/3) Agency headcount stabilised, with steady productivity gains



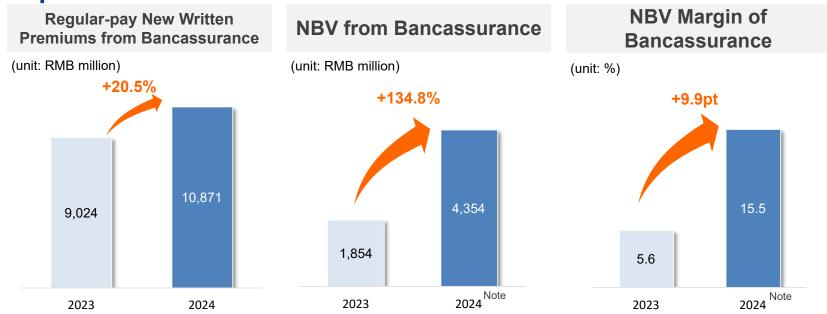


Notes: Figures for comparative periods were restated.



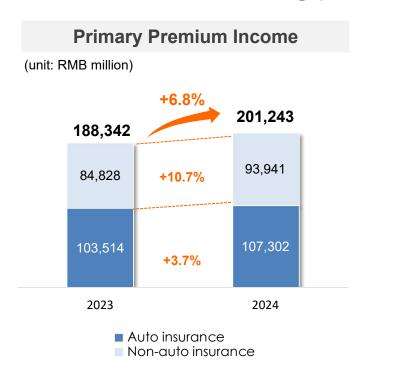
Life Insurance(3/3)

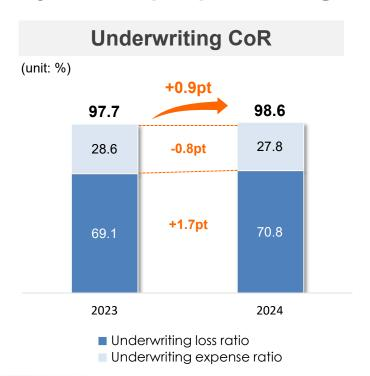
Bancassurance focused on value growth, with considerable improvement in value contribution





P/C Insurance(1/3) Maintained underwriting profitability, with rapid premium growth



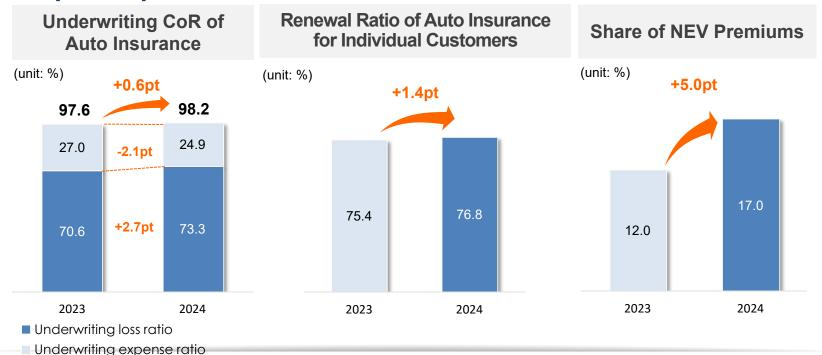


Note: The property and casualty insurance on this slide refers only to CPIC P/C.



P/C Insurance(2/3)

Strengthened precise management in auto insurance and deepened presence in NEV business



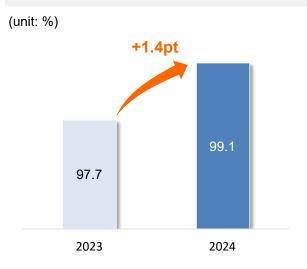




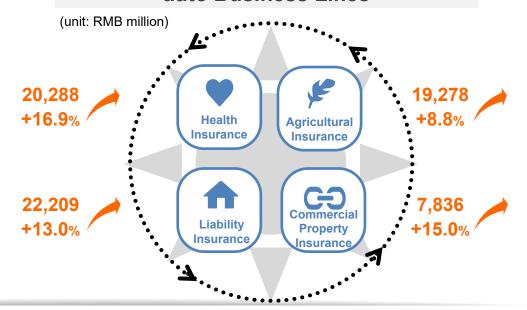
P/C Insurance(3/3)

Optimised business mix, enhanced risk reduction management and seized market opportunities





Primary Premium Income of Major Nonauto Business Lines







Asset Management(1/3)

Refined Al Macross market

Refined ALM across market cycles, with steady increase in Group

AuM

Group AuM 1)

(unit: RMB million)



■ Group in-house investment assets

■ Third-party AuM 1)

Notes: 1) Figures for comparative periods were restated.	Notes: 1	Figures for	comparative	periods were	e restated.
--	----------	-------------	-------------	--------------	-------------

2) Debt investment plans mainly include infrastructure and real estate projects.

³⁾ Wealth management products mainly include wealth management products issued by commercial banks, products by insurance asset management companies collective trust plans by trust firms, special asset management plans by securities firms and credit assets backed securities by banking institutions, etc.



Group in-house investment assets	31 Dec. 2024(%)	Change(pt)	
Cash and cash equivalents	1.5	(0.9)	
Term deposits	6.4		
Debt category financial assets	75.9	1.4	
Debt securities	60.1	8.4	
Bond funds	0.4	(0.1)	
Preferred shares	1.8	(0.3)	
Debt investment plans ²⁾	9.7	(3.5)	
Wealth management products ³⁾	2.6	(2.4)	
Others	1.3	(0.7)	
Equity category financial assets	14.5	0.0	
Stocks	9.3	0.9	
Equity funds	1.9	(0.4)	
Wealth management products ³⁾	0.8	(0.1)	
Others	2.5	(0.4)	
Long-term equity investments	0.8	(0.2)	
Investment properties	0.3	(0.2)	
Other investments ⁴⁾	0.6	(0.1)	

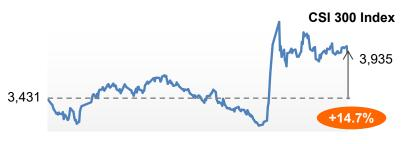
Asset Management(2/3)

Adhered to disciplined and yet flexible TAA, with robust investment performance

Key Indexes of Capital Market in 2024

Maturity yields on 10-year T-bonds of ChinaBond





Investment Performance

(unit: %)

	2024	2023
Net investment yield	3.8	4.0
Total investment yield	5.6	2.6
Comprehensive investment yield	6.0	2.7



Asset Management(3/3) Overall credit risk of investment assets under control

External Credit Ratings of Corporate and Nongovernment-sponsored Bank Financial Bonds

Share of AAA

96.7%

Share of AA and above

98.8%

External Credit Ratings of Non-public Financing Instruments

Share of AAA

99.0%

Share of AA+ and above

99.4%

Mix and distribution of yields of NPFIs

Sectors	Share of investments (%)	Nominal yield(%)	Average duration (year)	Average remaining duration (year)
Infrastructure	39.9	4.5	8.4	5.0
Communications & transport	21.8	4.4	8.9	5.3
Non-bank financial institutions	13.5	4.2	5.0	1.8
Real estate	13.1	4.3	8.9	5.9
Energy and manufacturing	3.9	4.4	8.9	5.3
Others	7.8	4.5	8.3	4.7
Total	100.0	4.4	8.1	4.8

Note: Non-public financing instruments include wealth management products issued by commercial banks, debt investment plans, collective trust plans by trust firms, special asset management plans by securities firms and credit assets backed securities by banking institutions, etc.



Outlook

Going forward, we will vigourously implement the New Development Philosophies, strive towards the vision of "building a top-notch insurance financial group with global influence", enhance core functions and competitiveness, especially in terms of CRM, ALM, synergy and risk management, continue to strengthen support for national strategies, secure our market standings, improve risk management and continuously consolidate the foundation of highquality development.



Q&A

Appendix 1: Profit analysis of CPIC Life

(Unit: RMB million)

For 12 months ended 31 December	2024	2023	Changes (%)
Insurance service performance and others	28,000	25,886	8.2
Insurance revenue	83,519	85,461	(2.3)
Insurance service expenses	(53,499)	(57,178)	(6.4)
Total investment income ¹⁾	100,576	36,708	174.0
Finance underwriting gains/(losses) 2)	(86,499)	(41,153)	110.2
Investment performance	14,077	(4,445)	(416.7)
Pre-tax profit	42,077	21,441	96.2
Income tax	(6,256)	(1,909)	227.7
Net profit	35,821	19,532	83.4

Notes: 1)Total investment income includes investment income, interest income, gains/(losses) arising from change in fair value, rental income from investment properties, interest expenses on securities sold under agreements to repurchase, impairment losses on financial assets, other asset impairment losses, and taxes and surcharges applicable to investment business, etc.

2) Finance underwriting gains/(losses) includes insurance finance expenses for insurance contracts issued and reinsurance finance income for reinsurance contracts held.



Appendix 2: Profit analysis of CPIC P/C

(Unit: RMB million)

For 12 months ended 31 December	2024	2023	Changes (%)
Insurance revenue	191,397	177,128	8.1
Insurance service expenses	(184,658)	(170,240)	8.5
Net income/(losses) from reinsurance contracts held ¹⁾	(843)	(235)	258.7
Underwriting finance losses and others ²⁾	(3,224)	(2,513)	28.3
Underwriting profit	2,672	4,140	(35.5)
Underwriting combined ratio(%)	98.6	97.7	0.9pt
Total investment income 3)	7,554	4,780	58.0
Net of other income and expenses	(1,089)	(899)	21.1
Pre-tax profit	9,137	8,021	13.9
Income tax	(1,761)	(1,446)	21.8
Net profit	7,376	6,575	12.2

Notes: 1) Net income/(losses) from reinsurance contracts held include allocation of reinsurance premiums, recoveries of insurance service expenses from reinsurers, reinsurance finance income for reinsurance contracts held, etc.



²⁾ Underwriting finance losses and others include insurance finance income or expenses and changes in insurance premium reserves, etc.

³⁾ Total investment income includes investment income, interest income, gains/(losses) arising from change in fair value, rental income from investment properties, interest expenses on securities sold under agreements to repurchase, interest expense on capital replenishment bonds, taxes and surcharges applicable to investment business and impairment losses on financial assets, etc.

Appendix 3: Sensitivity Analysis

The sensitivity results of the value of in-force business (VIF) and the new business value (NBV) of CPIC Life after cost of required capital held as at 31 December 2024

(Unit: RMB million)

	VIF business	NBV
Base	216,590	13,258
Risk discount rate "+50 basis points"	207,883	12,587
Risk discount rate "-50 basis points"	226,115	13,991
Investment return "+50 basis points"	277,381	17,982
Investment return "-50 basis points"	156,129	8,521
Mortality "+10%"	215,308	13,117
Mortality "-10%"	217,862	13,402
Morbidity "+10%"	208,046	13,002
Lapse and surrender rates "+10%"	220,531	13,187
Lapse and surrender rates "-10%"	212,472	13,343
Expenses "+10%"	212,904	12,582

Note: In determining the sensitivity results, only the relevant cashflow assumption and risk discount rate assumption has been changed, while all other assumptions have been left unchanged.



Appendix 4: Honours & Awards

- CPIC Group maintained the ranking of 5th place among the World's 100 Most Valuable Insurance Brands in 2024 released by BrandFinance.
- CPIC obtained MSCI ESG "AA" rating, the highest rating received by Chinese insurance institutions.
- CPIC Group chairman FU Fan won the 2024 Directors of the Year Award granted by the Hong Kong Institute of Directors.
- CPIC Group was granted Best Cases of the Year at the 2024 Best Practices of the Board of Directors of Publicly Traded Companies organised by the Chinese Association of Listed Companies, and Best Cases of the Year at the 2024 Best Cases in Sustainable Development of Publicly Traded Companies organised by the same association.
- CPIC was the first insurance group in China to obtain the DCMM (Data Management Capability Maturity Model) Level 5 (the highest-level) certification from the China Electronics Information Industry Federation.
- CPIC P/C and CPIC Life both won top ranking among industry peers at the regulatory evaluation of consumer rights protection, and CPIC
 Health received high ranking on the Service Quality Index among specialised health insurers.
- CPIC P/C, CPIC Life and CPIC AMC respectively won the 2024 Insurance Company Ark Award for Value-Based Transformation, the 2024 Insurance Company Ark Award for High-Quality Development, and the 2024 Insurance Asset Management Company Ark Award for High-Quality Development in the 2024 (9th) China Insurance Ark Awards sponsored by Securities Times.
- CPIC Health's "Lan Yi Bao Long-term Medical Insurance Package" won the "Jin Kou Bei" Medical Insurance Product of the Year
 Award at the 2023-2024 "Jin Kou Bei" Insurance Product Competition sponsored by China Banking and Insurance News.
- Changjiang Pension won the "China, Best Enterprise Annuity Manager", "China, Fintech Innovation in Pensions", and "China, Best Enterprise Annuity Scheme Golden Sunshine Collective Enterprise Annuity Scheme" of the 2024 Best of the Best Awards sponsored by the Asia Asset Management magazine.



THANKS!

